


PLANNING DEPARTMENT

John Hildebrand Planning Director

DEVELOPMENT ADVISORY COMMITTEE (DAC) TRANSMITTAL FORM

TRANSIVIII TAL I ORIVI
PROJECT / CASE NUMBER(S): PAR230055
PLANNER NAME and CONTACTS (phone / email): Joseluis Aparicio - jlaparicio@rivco.org - 951-955-6035
DISTRICT No.: 2 SUBMITTAL No.: 1 BLUEBEAM ID (if already assigned):
BLUEBEAM FILES LOCATION (add hyperlink or server path): Y:\Planning Case Files-Riverside office\PAR230055\Exhibits & Pictures
REQUESTED DAC DATE (e.g. July 13, 2023): October 5, 2023
DAC TYPE (check one): Meeting Internal
PLANNING DEPARTMENT OFFICE LOCATION (Check one):
RIVERSIDE OFFICE PO Box 1409, Riverside, 92502-1409 PALM DESERT OFFICE 77-588 El Duna Court, Suite "H," Palm Desert, CA 92211
DISTRIBUTION LIST (Check all that apply and/or fill in under "Other:")
01 - Planning 04 - Biology 07 - WQMP 08 - Development Revi
02 - Geology
03 - Paleontology 06 - Parks, Open Space and Trails 11 - Grading
12 - Building/Safety: Plan Check
Environmental Health: 13 - Riverside 14 - Palm Desert 18 - Flood Control
Fire: 15 - Riverside 16 - Palm Desert 17 - Idyllwild 19 - Waste Resources Management
34 - Board of Supervisors: Supervisor Karen Spiegel 35 - Planning Commission: Commissioner Marisa Gruytch
Other (Fill in name(s) of agencies and/or entities:
PROJECT STRIP (Fill in below):
1st Submittal – PRE APPLICATION REVIEW NO. 230055 – Applicant: Corinne Mostad, Alabbasi Construction and Engineering – Engineer: Zilelioglu Onur, Saxon Engineering – Second Supervisorial District – Woodcrest Zoning District – Lake
Matthews/Woodcrest Area Plan – Community Development: Commercial Retail (CD: CR) – Location: north of Van Buren
Boulevard, south of Palamino Place, east of King Avenue, and west of Washington Street – 4.86 Gross Acres – Zoning: Scenic
Highway Commercial (C-P-S) – REQUEST: PAR230055 is a proposal for two (2) two story buildings that approximately total to
24,305 square feet. Building 1 is approximately 14,830 square feet and is proposed as an Alabbasi Construction and
Engineering headquarters. Building 2 is approximately 9,475 square feet and is proposed for medical office use tenants are
not yet determined – APN: 273-141-009 – Project Planner: Joseluis Aparicio at 951-955-6035 or email at
jlaparicio@rivco.org.
REVIEWER COMMENTS (Fill in below):



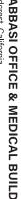


CASE: PAR230055 EXHIBIT: Exhibit A **DATE:** 10/05/2023

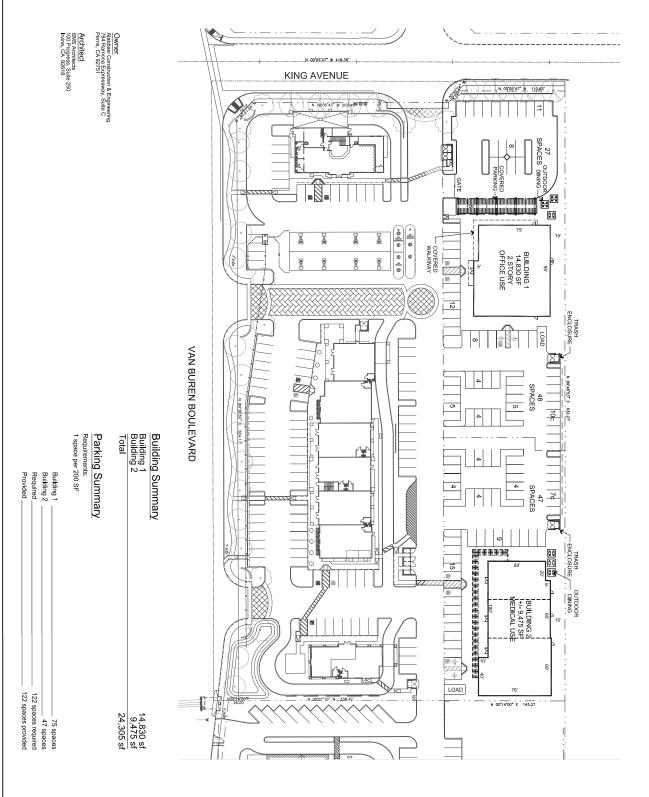












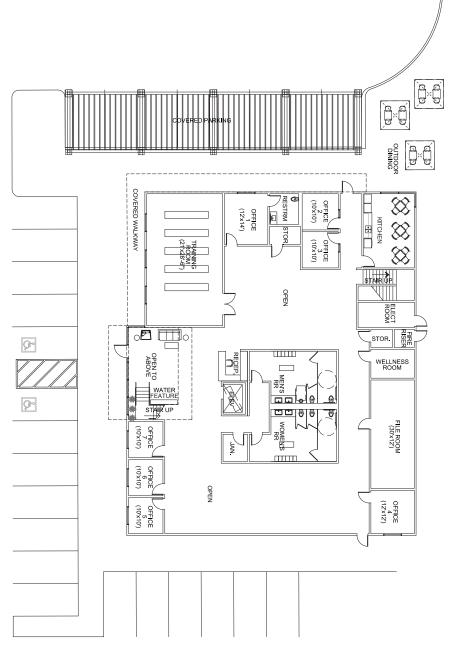
SITE PLAN





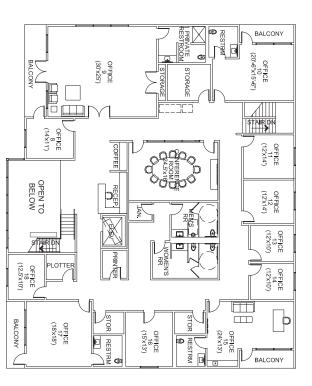
FIRST FLOOR PLAN











SECOND FLOOR PLAN



OFFICE BUILDING

01 WOOD CLADDING **MATERIALS AND COLORS** TERRAMAI LOST COAST REDWOOD SIDING - FOG A - SOUTH ELEVATION 03 02 PAINTED STUCCO SHERWIN WILLIAMS STUCCO SW 7569 05 04 01 0 03 DARK GRAY METAL PANELS KINGSPAN PANEL PEWTER 04 GLASS VITRO GLASS STARPHIRE **B-WEST ELEVATION** 04 05 CORRUGATED METAL 01 MOZ DESIGNS DARK GRAY 05 **B** 21'-0" > 14'-0" 35'-0" 14'-0" 0'-0"

ALABBASI OFFICE & MEDICAL BUILDING Woodcrest, California



01 WOOD CLADDING **MATERIALS AND COLORS** TERRAMAI LOST COAST REDWOOD SIDING - FOG **C-SOUTH ELEVATION** 02 PAINTED STUCCO SHERWIN WILLIAMS STUCCO SW 7569 03 05 04 9 03 DARK GRAY METAL PANELS KINGSPAN PANEL PEWTER 04 GLASS VITRO GLASS STARPHIRE D - EAST ELEVATION 03 05 CORRUGATED METAL MOZ DESIGNS DARK GRAY 04 05 9 **4**□ 21'-0" 14'-0" 35'-0" 14'-0" 0'-0" **n**

ALABBASI OFFICE & MEDICAL BUILDING Woodcrest, California

SCALE: 1/8"=1'-0"

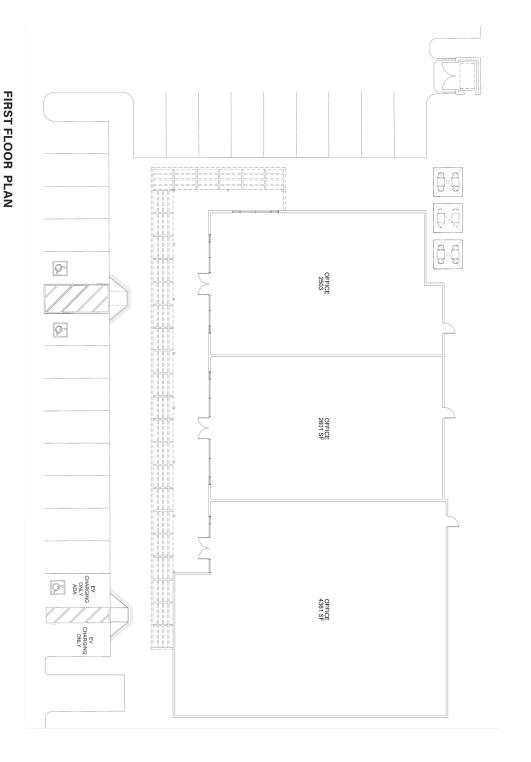
OFFICE BUILDING

aLabbasi

SMS ARCHITECTS

May 25, 2023

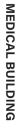




01 WOOD CLADDING **MATERIALS AND COLORS** Sec. TERRAMAI LOST COAST REDWOOD SIDING - FOG A - SOUTH ELEVATION PAINTED STUCCO SHERWIN WILLIAMS STUCCO SW 7569 05 03 DARK GRAY METAL PANELS KINGSPAN PANEL PEWTER 03 04 04 GLASS VITRO GLASS STARPHIRE 9 05 CORRUGATED METAL MOZ DESIGNS DARK GRAY > 26'-0" 0'-0" 26'-0"







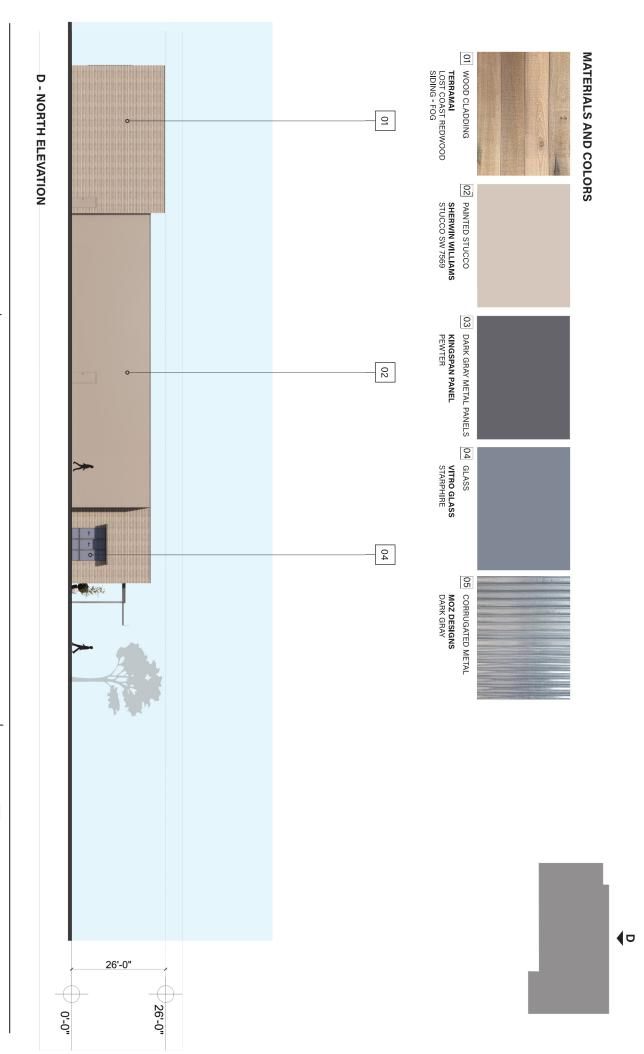


01 WOOD CLADDING **MATERIALS AND COLORS** TERRAMAI LOST COAST REDWOOD SIDING - FOG 02 **B-EAST ELEVATION** 9 02 PAINTED STUCCO 03 SHERWIN WILLIAMS STUCCO SW 7569 04 05 03 DARK GRAY METAL PANELS KINGSPAN PANEL PEWTER STATE OF 04 GLASS VITRO GLASS STARPHIRE C - WEST ELEVATION 05 CORRUGATED METAL 04 MOZ DESIGNS DARK GRAY 9 26'-0" 26'-0" 0'-0" **O**

ALABBASI OFFICE & MEDICAL BUILDING Woodcrest, California







ALABBASI OFFICE & MEDICAL BUILDING Woodcrest, California

SCALE: 1/8"=1'-0"



